KNOXVILLE-KNOX COUNTY PLANNING

Downtown Knoxville Design Overlay District Certificate of Appropriateness Name of Andicant MELVINE FOUN

OMMISSION Name of Applicant, American Services					
403 · City County Building Owner Contractor V Architect C Engineer Other P.M.					
Knoxville, Tennessee 37902 Date Filed: 4/29/15 Applie	cation accepted by: Michael Reyas W				
FAX: 215: 2068 www.knoxmpc.org Fee Amount: 100.99 Review	Date: 5/20//5 File Number: 5-6-15-15				
PRE-APPLICATION CONFERENCE Date Completed:					
PROPERTY INFORMATION	PROJECT ARCHITECT/ENGINEER				
Building or Project Name: SCP Building	PLEASE PRINT MELVIN FAIN				
BABALU RESTAURANT	Company: MELVINR. FAIN ARCHITECTS, INC.				
Street Address: 4165. GAYST.	Address: 3002 GRAND POINT CT.				
Parcel Identification Number(s): 695 I 4537.0	City: CIRANBURY State: TX Zip: 76049				
	Telephone: <214)797~6626(E)(817)326~318]				
PROPERTY OWNER	Fax:				
Name: TIM HILL	E-mail: mfgingrchitects & sbcglobal.net				
Company: HATCHER HILL'S ASSOCIATES GP	PROJECT CONTRACTOR				
Address: 311 S. WEISGARBER	PLEASE PRINT Name:				
City; KNOXVILLE State: TN Zip: 37919	Company:				
Telephone: (865) 719 - 7538	Address:				
Fax: (865) 249 · 8132	City: State: Zip:				
E-mail: time hatcherhill.com	Telephone:				
ACCOMPANYING MATERIALS	Fax:				
Please see the reverse side of this form for a list of information required as part of this application.	E-mail:				
FOR OFFICE USE ONLY	PROJECT CONTACT				
PROJECT INFORMATION	All application-related correspondence should be directed to:				
LEVEL 1: \$50	Name: MELVIN FAIN				
☐ Minor Alteration of an Existing Building/Structure☐ Sign	Company: MELVIN R. FAIN ARCHITECTS, IX.				
	Address: P.o. Box 760				
LEVEL 2: \$100 ☑ Major Alteration of an Existing Building/Structure	City: GRANBURY State: Tx Zip: 76049				
Addition to an Existing Building/Structure	Telephone: (214) 797-6626(3,(817) 326-318)				
LEVEL 3: \$250	Fax:				
☐ Construction of New Building/Structure	Email: Infainarchitects ? sbcglobal. net				
ı i					

REQUESTS OF REVIEW

BABALU RESTAURANT 416 S. GAY ST. KNOXVILLE, TN

BUILDING FACADE:

The original facade was approved with two tenant entrances anticipated. Since Babalu will be a single tenant occupying the street opening of the JC Penny's space, the Owner requests a storefront more properly fitting the restaurant design. The upper clerestory will be built as originally proposed by the building Owner. The line of the storefront will be broken in line by recessing the two center bays by 2 feet from the face of the building.

CANVAS CANOPY:

The Owner requests that an awning covered canopy that projects 10 feet from the existing building face. The canvas roof the of canopy to be operable so roof may be opened electrically in four sections.

The low-slope canopy will be supported by five "I" beam columns on the perimeter. The columns will be supported on metal (aluminum or steel) plates sitting on the existing sidewalk. The canopy frame and supports will be structurally rigid with the use of bolted connections between the members. Should need be, the canopy, columns, and railings will be relatively easy to remove.

The perimeter of the three sides of the patio area will have electric roll-down 11 screens at each opening. These bug and clear screens will be mounted on a metal (aluminum or steel) behind the canopy's canvas valance. Screen rolls which have internal mechanisms will not be visible from the sidewalk area. The screen guides will be tucked neatly into the recess of the "I" beam columns.

RAILINGS:

The Owner requests a railing system with a series of planters suspended from the outside of the railing. For safety, the railings will have a single bolt through the top rail into the columns supporting the canopy. The railing upright main supports at about 6'- $2\frac{1}{2}$ " will rest on the same pads supporting the canopy columns and smaller plates between the columns.

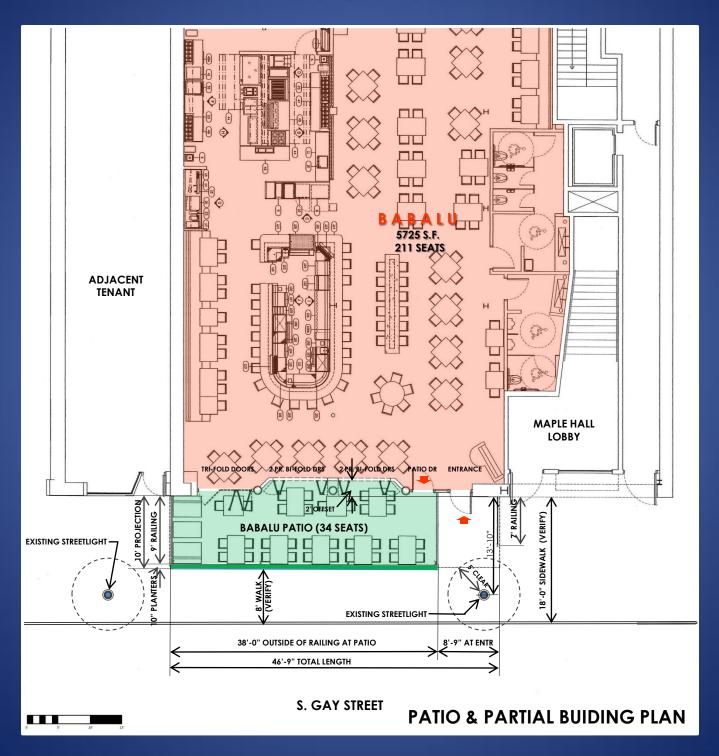
The planters with flowering and evergreen plants will sit in metal rings suspended on the outside the patio railing. Planters will be anchored to the rings and the rings will be anchored around the top rail of the railing.


HIGHTING:


The Owner requests canopy lighting using four Abolite standard dome fixtures mounted on the end of 48" gooseneck arms.

EXTERIOR SIGNAGE:

The Owner requests several signs that are appropriate in the District and scaled to be suitable for the building and locations on the building.



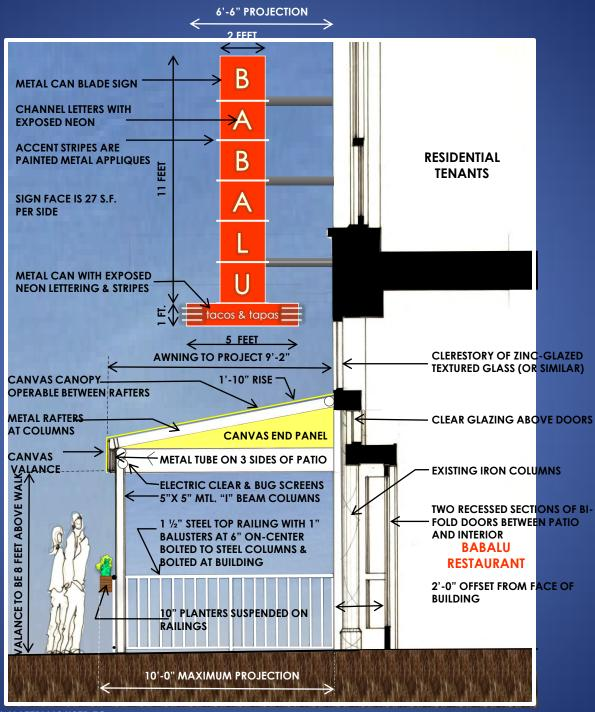







DOORS IN FRONT FAÇADE OPEN ON GAY ST.






NOTE: ALL MATERIALS USED TO CONSTRUCT THE PATIO AND ITS COMPONENTS WILL BE NON-COMBUSTIBLE OR CLASS A FIRE RETARDANT.

SECTION/ELEVATION OF PATIO



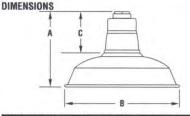


NOTE: ALL MATERIALS USED TO CONSTRUCT THE PATIO AND ITS COMPONENTS WILL BE NON-COMBUSTIBLE OR CLASS A FIRE RETARDANT.

END SECTION/ELEVATION OF PATIO

LSI ABOLITE STANDARD DOME





Fixture	Height (A)	Diameter (B)	Neck (C)	Weight (lbs./kg
RD 100	8-1/4" (210mm)	12" (305mm)	4-1/2" (114mm)	2.5 (1.13kg)
RD 150	9-1/2" (241mm)	14" (356mm)	4-1/2" (114mm)	3.0 (1.36kg)
RD 200	10" (254mm)	16" (406mm)	4-1/2" (114mm)	3.5 (1.59kg)
RD 300	11" (279mm)	18" (457mm)	5" (127mm)	4.0 (1.81kg)

FINISH - Available in either Architectural Textured or High Gloss finish.

LAMP OPTIONS - Designed to accommodate Incandescent, Compact Fluorescent, and High Intensity Discharge lamps. CFL and HID lamps available - order separately; Incandescent lamps by other.

MOUNTING - Cast Aluminum hub tapped for 3/4" NPT conduit. Available factory prewired with 96° leads or white or black cord set and canopies. Cord sets listed for damp locations only.

American Innovation





REFLECTOR - Heavy-duty, spun galvanized steel construction.


SOCKETS - Incandescent (rated 660 Watt/600 Volt) and HID fixtures (4KV pulse rated) are medium base porcelain. Compact Fluorescent sockets feature smart push-pull thermoplastic design for ease of lamping.

BALLAST - CFL and HID require a Wall, Ceiling, or Remote Ballast. See Accessories page.

All LSI ABOLITE products available as Wall, Pole, & Ceiling Mounted and can be used Outdoors

Also available in LED

GB B 3 GWT - 3/4" Single Reflector Gooseneck Wall Bracket. Features rigid conduit and cast wall plate which fits 4" octagonal box (by other). The bracket features a gloss white powder finish.





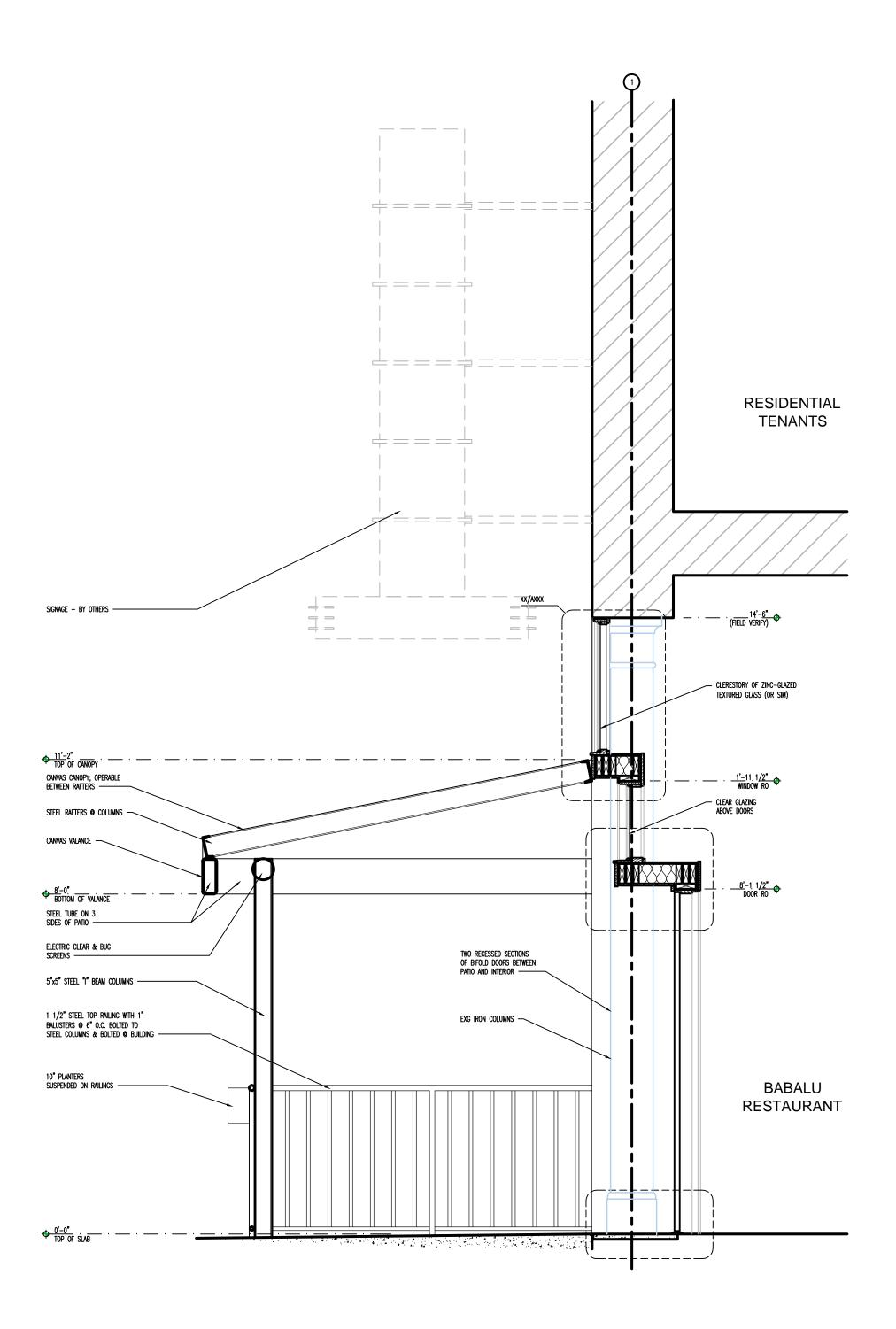
DURASOL ILLUSION DOORS (OR SIMILAR – STILE & RAIL SIZES ARE VARIABLES)

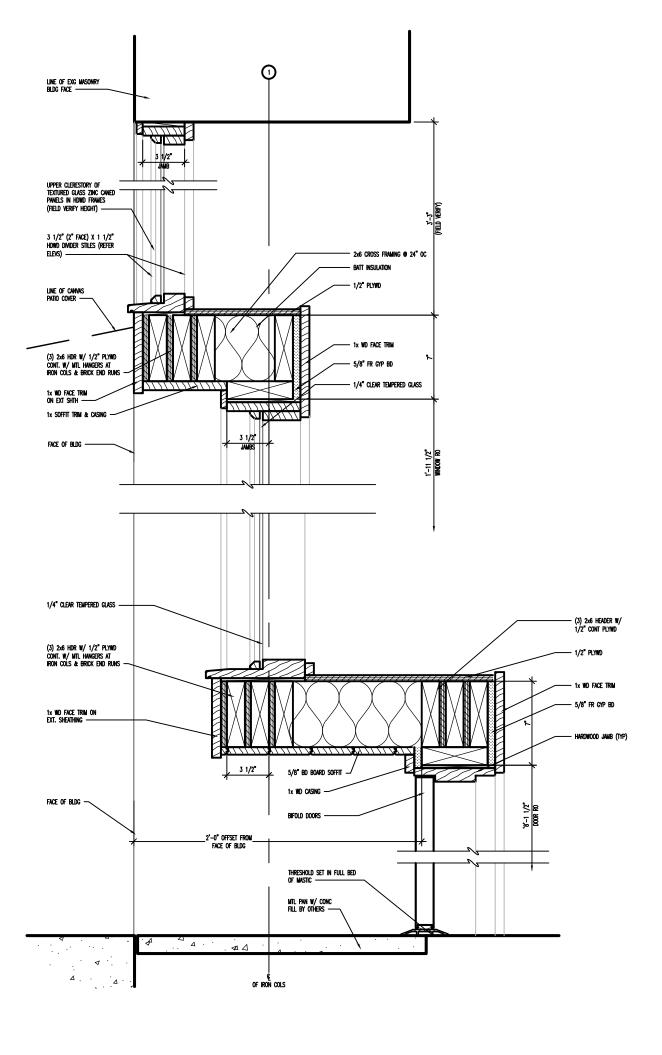



DURASOL PINNACLE AWNING (OR SIMILAR – ELECTRIC OPERABLE TO TOP)

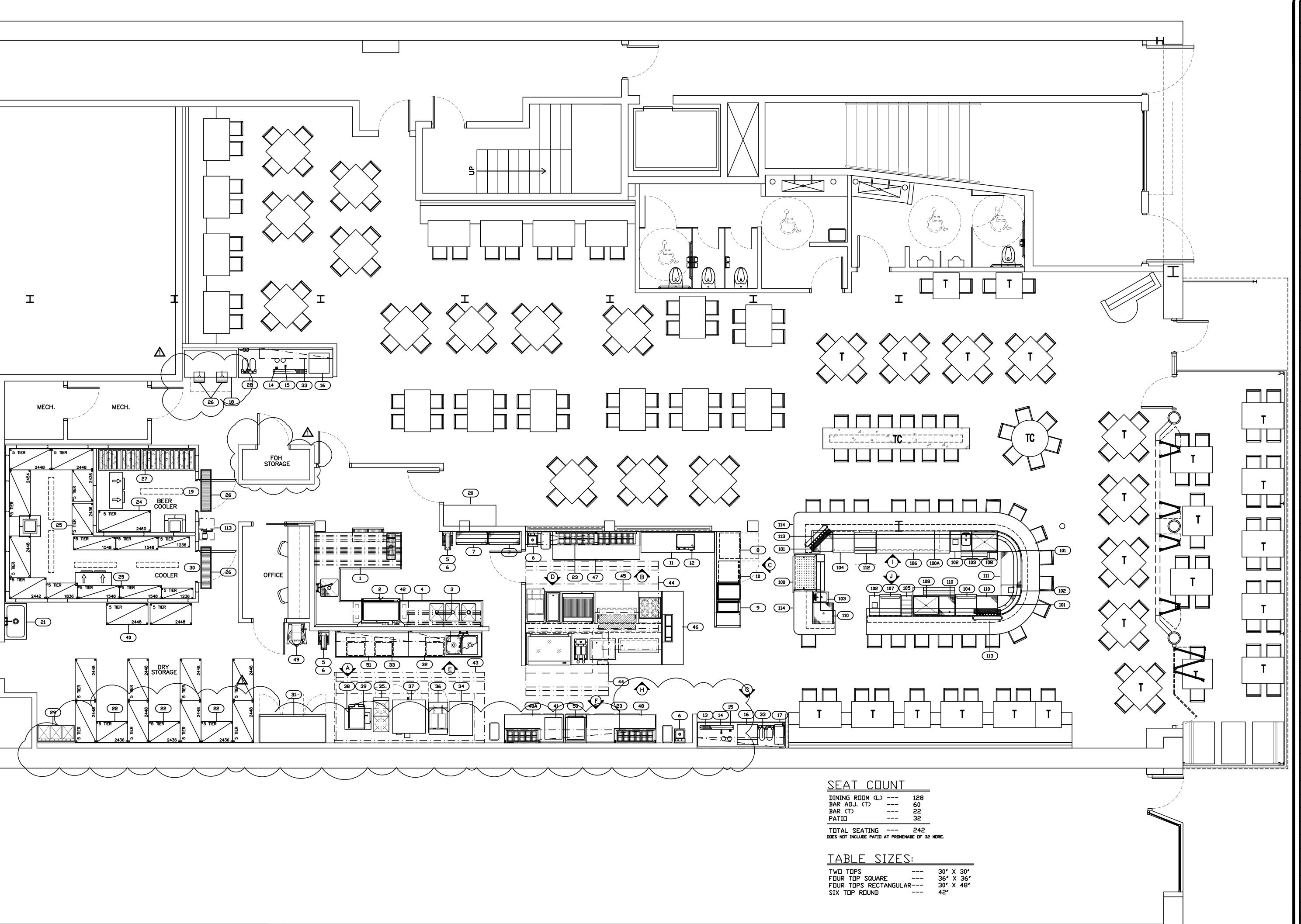


COMPONENTS

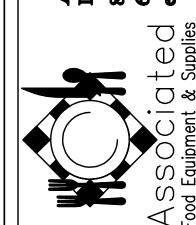








[[EQUIF	PMENT SCHEDULE
ITEM NO.	QTY	DESCRIPTION
1	1	Soiled Dishtable
2	1	Dishmachine
3	1	Dishrack Shelf
4	1	Clean Dishtable
5	2	Hose Reel
6		Handsink
7		Mobile Dish Drying Rack
8	_	Chipwarmer
9	1	Guacamole Station
10	1	Avacado Refrigerator
11	1	Tortilla Station Worktable
12	1	Griddle, Countertop
13	<u>·</u>	Beverage Counter
14	2	Bottle Filler
15	<u></u>	Hot Water Dispenser
16	<u> </u>	Beverage Dispenser/Ice Pan
17	2	Tea Brewer
18	1	Icemachine
19	1	Beer Cooler
20	1	Silverware Rolling Station
21	1	Mop Sink
22		Shelving Unit
23		Wall Mounted Overshelf
24		Shelving Unit
25		Shelving Unit
26		Floor Trough
27	<u> </u>	Keg Rack
28	1	Beverage Station
29	<u> </u>	Bag-N-Box
30	<u> </u>	Walk—in Cooler
31	<u> </u>	Three Door Freezer
32	<u> </u>	Two Compartment Sink
33	11 0+	Wall Mounted Overshelf
34	1	Smoker
35	<u> </u>	Stock Pot Range
36	<u> </u>	Fryer w/ Filtration System
37	<u> </u>	Convection Oven
38	<u> </u>	Equipment Stand
39	<u> </u>	Tilting Braising Pan
40	<u>'</u> 1	Chemical Storage Shelf
41	<u>'</u> 1	Panini Press
42	<u> </u>	Pant Leg Duct
43	<u> </u>	Exhaust Hood
44	<u> </u>	"L" Shaped Exhaust Hood
45	1	Cooking Island
46	1	Expo Counter
47	1	Custom Refrigeration
48	1	Custom Refrigeration
48A	1	Custom Refrigeration
49	1	Mixer
50	1	Convection Oven/Microwave
51	1	S/S Worktable
100	1	Pass—thru Cocktail Station
100A	1	Bar Die Wall
101		Underbar Corner Drain Board
102	3	Trash Receptacle
103		Underbar Handwash Unit
104		Worktop Freezer
105	1	Liquor Display Units
106	1	3 Door Back Bar Cooler
107	1	Custom Sangria Cooler
108	2	Cocktail Unit
110		Drainboard
111	1	Custom Juicing Station
112	1	Glasswasher
113	2	Draft Beer Towers
114	2	S/S Underbar Shelf
114	_	D/ D DITUCIONI SHELL



EQUIPMENT FLOOR PLAN SCALE: 1/4"=1'-0"

DATE 4/1/2015 DRAWN BY R. NELSON knox.dwg FS-1

1 OF 14 SHEETS

COPYRIGHT 2015, AFESCO.